

Centre Interuniversitaire sur le Risque, les Politiques Économiques et l'Emploi

Cahier de recherche/Working Paper 10-43

Product Market Regulation, Firm Size, Unemployment and Informality in Developing Economies

Olivier Charlot Franck Malherbet Cristina Terra

Novembre/November 2010

Charlot: Université de Cergy-Pontoise, THEMA, F-95000 Cergy-Pontoise, and CIRPÉE <u>ocharlot@u-cergy.fr</u>

Malherbet: Université de Rouen, CARE-EMR, CECO - École Polytechnique, fRDB and IZA

Terra: Université de Cergy-Pontoise, THEMA; Graduate School of Economics, Fundação Getulio Vargas; and CEPII

We thank Pedro Miguel Olea de Souza e Silva for excellent research assistance. We also thank participants from PET'10 Conference and from seminars at Université de Cergy-Pontoise, Université du Maine and CEPII for comments and suggestions. The usual disclaimer applies.

Abstract:

This paper studies the impact of product and labor market regulations on the number and size of firms in the formal and informal sectors, as well as on relative wages, relative size of the two sectors and overall unemployment. We show that entry costs in the formal sector tend to make informal firms smaller and more numerous than informal firms, i.e., such costs render the informal sector relatively more competitive. Furthermore, it is possible to reduce informality without increasing unemployment or reducing workers' wage by reducing entry costs in the formal sector rather than reducing labor market regulations. We also highlight a number of externalities stemming from labor and product market imperfections, allowing the size of those distortions to differ across sectors. We show that, while the so-called overhiring externality takes place in both sectors, this translates into a smaller relative size of the informal sector.

Keywords: Informality, product and labor market imperfections, firm size

JEL Classification: E24, E26, J60, L16, O1

1 Introduction

Informal activities are pervasive in both developed and developing economies. According to Schneider and Enste (2000) estimates, the size of the shadow economy as a percentage of GDP ranges from 25 to 60% in Latin America, from 13 to 50% in Asia, and it is around 15% among OECD countries, reaching 30% in some European countries. Informal firms differ from formal ones in a number of measurable characteristics, and there is a growing literature trying to understand the causes of informality and its differences from formal businesses. Product and labor market regulation are the usual suspects, since they affect the cost of complying to taxes and regulations for a formal firm.

On average, informal firms tend to invest less, to be less productive, to pay lower wages and to hire less skilled workers. Moreover, firms in the informal sector are generally smaller and more numerous compared to those in the formal sector.¹ As a result they are prone to enjoy less market power in the product market. All in all, the informal sector is likely to be more competitive than the formal one. As a matter of fact, the informal sector is usually modeled in the literature as a perfectly competitive one, while firms are assumed to enjoy market power in the formal sector. An important question not yet explored in the literature is precisely what affects the relative degree of competition in the two sectors, and its impact on firms' behavior in the labor market. This paper studies the impact of product and labor market regulations (hereafter PMR and LMR, respectively) on the number and size of firms in the formal and informal sectors, as well as on relative wages, relative size of the two sectors and overall unemployment.

We build a model with two sectors, a formal and an informal one, where both sectors are subject to imperfect competition in the product market and matching frictions in the labor market. The two sectors face the same externalities, but are allowed to differ with respect to some parameter values, such as entry costs, taxes paid, the bargaining power of their workers, productivity, among others. Firm size, labor demand, wages, prices, unemployment and informality size are endogenously determined. In particular, in our model economy firms in the informal sector turn out to be indeed smaller and more numerous than their formal counterparts. As a result, the formal sector is relatively less competitive. We then study the effects of changes in PMR modeled as changes in entry costs in the formal sector, and of changes in LMR, proxied by changes in workers' bargaining power, on the main endogenous variables of the model. We highlight some externalities related to product and labor market imperfections and study how they affect unemployment and the division of employment between the two sectors.

We simulate the model so as to replicate some of the key characteristics of the Brazilian

¹Please, refer to next section where the stylized facts for Brazil corroborates the features described here.

economy. We chose Brazil as our benchmark case because it is a developing economy with a large informal sector. Brazil's informal sector employs around 40% of its labor force, while the country's unemployment rate ranged from 7% to 13% over the last decade. Moreover, Brazil has relatively high barriers to entry in the product market (Djankov et al., 2002), while labor legislations appear relatively moderate compared to some other Latin American countries (Botero et al., 2004). In this perspective, it is interesting to examine how unemployment and informality would react, had the government chosen a different mix between product and labor market regulations, that is, lower barriers to entry and/or stricter labor regulations.

There is a recent and growing literature on unemployment and informality in developing countries. Our analysis highlights distortions that had not yet been contemplated by previous models as being shared by both formal and informal sectors. In sum, in our model: (i) there are frictions in both formal and informal labor markets; (ii) job seekers are identical and can find jobs in both sectors, that is, the labor market is not segmented; (iii) the number and size of firms in each sector is endogenous, which renders market power also endogenous; (iv) wages are set through bargaining betweenlarge firms and their workers, which generates externalities in the two sectors.

It is worth highlighting that, with respect to the labor market, we consider two sources of distortions. First, there are the standard congestion externalities linked to the matching process. Second, there are distortions resulting from wage bargaining between firms and workers, which may generate either over- or underhiring. These wage bargaining distortions were not considered in previous literature on informality. The size of overhiring is related to workers bargaining power and to the price elasticity of demand faced by firms. Since those two features are allowed to differ across sectors, the size of the overhiring externality itself may vary across sectors. Our numerical exercises indicate that overhiring takes place in the formal sector, which translates into underhiring in the informal sector. This translates into a smaller relative size of the informal sector compared to the case without overhiring.

Following Blanchard and Giavazzi (2003), a number of recent papers have studied the impact of PMR and LMR on unemployment in economies with frictions in the labor market (e.g. Delacroix, 2006, Ebell and Haefke, 2009, Felbermayr and Prat, 2010). Those studies, however, do not consider the existence of an informal sector. Given that informality represents a large share of the economies, it is important to understand the impacts of policies on the informal sector as well. For instance, the relative size of the informal sector should be responsive to changes in the costs involved into creating a new business, since many of such costs are avoided by firms entering the informal sector. Indeed, Figure 1 below illustrates that, among Latin American countries, the informal sector tends to be larger in countries where barriers to entry are stricter. Many developing countries tend to have relatively larger barriers to entry of new businesses (see Djankov et al., 2002), which could be part of the explanation of informality being more pervasive among those countries.

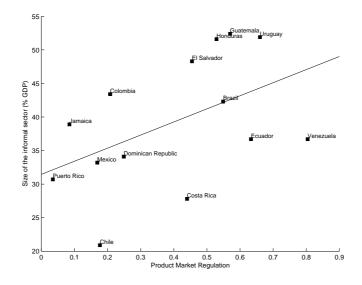


Figure 1: Informality and PMR in developing countries

Zenou (2008) studies the impact of labor market policies on informality, and he models the formal sector as subject to labor market frictions and presenting unemployment, while the informal is taken as being competitive. Although it is generally acknowledged that one of the advantages of the informal sector relies on the fact that finding a job is easier, there is at best no appealing evidence that the informal labor market should be a fully competitive one. In any case, this particular case can easily be embedded in a more general model incorporating matching frictions in both formal and informal labor markets, as the one developed in this paper.

In Fugazza and Jacques (2003), there are search frictions in both sectors, but they are still segmented. Workers are not allowed to seek for jobs in the formal and informal sectors simultaneously, and they differ with respect to a 'moral' cost of working in the informal sector. In the case of developing countries, there is evidence that the informal sector is a integral part of the economy, rather than a residual sector in a segmented labor market. Based on the Latin American experience, Maloney (2004) claims that the informal sector should be viewed as an unregulated micro-entrepreneurial sector instead. In terms of the unemployed's behavior, for instance, job seekers in developing countries are likely to look simultaneously for formal and informal jobs, either because they cannot afford to do otherwise, or because there is less social stigma related to taking a job in the informal sector. In contrast, in more developed countries workers look for a job in the informal sector only after having failed to find one in the formal sector.

In Satchi and Temple (2009) workers can be employed either in agriculture or in a manufacturing sector. Agriculture is taken as being perfectly competitive while in manufacturing there are formal firms subject to matching frictions, and informal self-employed workers who seek formal jobs. Although there is no labor market segmentation, informality is still viewed as a disadvantaged or residual sector in that paper.

Ulyssea (2009) assumes, as we do, that job seekers are likely to find both formal and informal jobs, and that it takes time to find both kinds of jobs. Such assumptions on workers' search behavior seem consistent with the empirical evidence on the Brazilian labor market presented in the next section, where it is shown that there is a relatively large degree of mobility between formal and informal jobs. This also leads us to argue that job seekers probably accept both types of jobs and that the formal and informal labor markets are not segmented for the workers. Our model differs from Ulyssea's in other aspects. In particular, Ulyssea (2009) focuses on endogeneous differences in productivity between the two sectors while we take such differences as given, in order to focus on endogeneous differences in the degree of competition between the two sectors.

Alternatively, Boeri and Garibaldi (2006) and Albrecht et al. (2009) are interested in explaining the sorting of workers across sectors, and they assume that workers differ in their productivity. We are aware of the empirical evidence suggesting differences in workers' skills and firms' productivity in formal and informal sectors, but the aim of our paper is not to explain these features. We focus, instead, on explaining differences in firms size and competitiveness across sectors, as well as the impact of PMR and LMR on unemployment, the relative size of informal and formal sector, and their relative wages.

A common assumption to all those previous models is that each firm is allowed to hire only one worker. We depart from this assumption and let firms hire as many workers as they desire. El Badaoui et al. (2010) develop, to our knowledge, the only alternative model in this literature in which firm size is also an endogenous variable. Based on Burdett and Mortensen (1998), they build a model with on-the-job search and wage posting (instead of wage bargaining) where firms' choice of wages determines their size. In our model, however, firms choose their size directly and wages are a result of a bargaining process between large firms and their workers. Additionally, firms size will ultimately have an effect on the number of firms in a sector, which, in turn, impacts firms' market power in the goods market.

The paper is organized as follows. Section 2 presents some stylized facts for the Brazilian

economy. The theoretical model is described in Section 3. The equilibrium is derived in section 4 while section 5 provides some quantitative exercises. Section 6 concludes. Technical details are gathered in the appendix.

2 Stylized Facts

We use data from the Monthly Employment Survey (Pesquisa Mensal de Emprego, or PME) conducted by the Brazilian Institute of Geography and Statistics (IBGE) for the greater metropolitan regions of São Paulo, Rio de Janeiro, Belo Horizonte, Porto Alegre, Salvador and Recife. The PME collects information on employment and earnings, as well as other observable characteristics such as the workers' years of schooling, age, gender, state of residence, sector of activity and occupation.

In Brazil, all workers formally employed in the private sector are required to have a working card ('carteira de trabalho'), thus, by observing whether the individual has a valid working card we are able to sort formal and informal workers.² Among the self employed, it is also possible to distinguish those who pay social contributions to those who do not. We then define informal workers as those informally employed in the private sector and the self employed who do not pay social contribution. As shown in Figure 2, from 2003 to 2010 the share of the informal sector declined from around 40 to 35% in Brazil, while the unemployment rate also decreased from around 12 to 7%.

PME interviews the same individual at different moments in time for a period of 16 months. For each individual, four interviews are conducted over the first four months, then there is an interval of eight months, and once again the same individual is interviewed for four consecutive months. Thus the information is gathered in months t, t+1, t+2, t+3, t+12, t+13, t+14 and t+15. We use the fourth (t+3) and eighth (t+15) interviews of each individual to compute the transition frequencies across employment states. Table 1 below presents the transitions between unemployment, formality and informality, where each line displays the state of origin and the column the destination state. The table depicts some interesting patterns. An unemployed worker has virtually equal probability of being in either one of the three states one year later. Formal workers have a probability of 87.4% of remaining formal, while only 71.7% of informal workers remain informal after one year. Finally, informal workers become formal with a probability of 23.1%, whereas the reverse is trues with a frequency of only 9.3%.

²Notice that we also need the information of whether the individual works in the public sector, since public servants do not hold a working card as well. This question was included in the PME questionnaire from 2002 on. We then choose to use data starting in 2002. For data prior to 2002 it was not possible to sort informal workers from those working in the public sector.

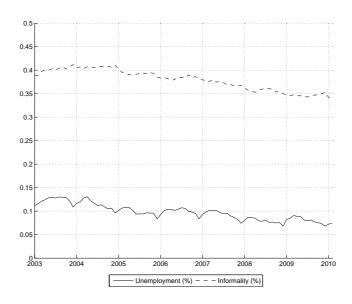


Figure 2: Informality and unemployment in Brazil

State T \ State T+1	Unemployed	Employed: Registered	Employed: Unregistered
Unemployed	35,8%	32,1%	32,1%
Employed: Registered	3,4%	87,4%	9,3%
Employed: Unregistered	5,3%	23,1%	71,7%
Total	6,6%	62,2%	31,2%
Total Observations (Different Individuals) Average Observations per Month Overall Period Estimation Sample Source	246 574 3 378 Jan 2003-Feb 2010 Jan 2004-Feb 2010 Monthly Labor Survey (PME) - IBGE		

Table 1: Transition probabilities

We have also computed the same transition matrix using two alternative subsamples.³ In first one we restrict the sample to workers 23 and 65 years old, which corresponds to 155,002 observations. In the second subsample we consider only low-skill workers (those with lower than high-school education), which amounts to 124,569 observations. In all cases, we get broadly the same picture, with marginal differences. In particular, there are more marked differences in the probabilities for an unemployed to find a formal or an informal job using those subsamples. In the first subsample, among the unemployed at time t, 34.5% stay unemployed, 31.1% find a job in the formal sector, while 34.4% become an informal worker at t + 1. In the second subsample,

³The results are available upon request.

the same percentages are 34.9%, 29.4 and 35.7% respectively.

As shown in Figure 3, formal sector wages are 45 to 55% higher than wages in the informal sector. We know, however, that formal and informal sector workers differ in a number of characteristics that affect wages. We then estimate the wage premium in the formal sector after controlling for observable individual characteristics available in the data.⁴ Controlled wage gap is indeed much smaller than the observed one but it is still considerable, ranging from 23 to 30%, as shown in Figure 3.

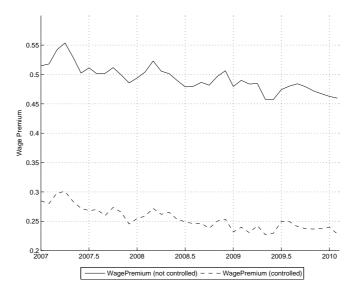


Figure 3: Wage Premium

With respect to firm size, while it is not possible to know the exact number of employees in a firm, we are able to divide firm size into three categories: the first one corresponds to firms with 2 to 5 employees, the second one with 6 to 10 employees, and the third with 11 employees or more. Figure 4 presents the averages of these three categories for the informal and formal sectors. Formal sector firms are clearly larger than informal ones.

3 The model

We consider an economy with imperfect competition in the good market and matching frictions in the labor market, populated by a continuum of risk neutral workers whose measure is normalized to unity. There are two sectors, formal (F) and informal (I), each producing one of the two consumption goods available in the economy.

⁴We run mincer regressions in cross section for each month, where wages are explained by a dummy for informal workers, a dummy for each city, and the following worker's characteristics: age, age square, education, education square, and position in the household.

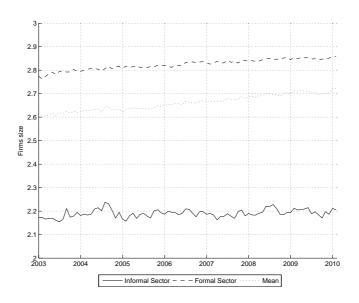


Figure 4: Firm size in formal and informal sectors

3.1 The goods' market

Households derive utility from consuming goods from both formal and informal sectors, and their preferences are represented by the following utility function:

$$U = \left[\alpha_F^{\frac{1}{\sigma}} C_F^{\frac{\sigma-1}{\sigma}} + \alpha_I^{\frac{1}{\sigma}} C_I^{\frac{\sigma-1}{\sigma}} \right]^{\frac{\sigma}{\sigma-1}}$$
(1)

where C_F and C_I denote a household's consumption of the good produced in the formal and in the informal sectors, respectively, while σ stands for the elasticity of substitution between the two goods. Assuming, for the sake of simplicity, that $\alpha_F = \alpha_I \equiv \alpha$, the optimal consumption pattern of a household n with real income Y_n is given by:

$$C_{jn} = \alpha Y_n \left(\frac{p_j}{P}\right)^{-\sigma}$$
, for $j \in \{F, I\}$

where p_j is the price index of sector j good, P is the composite price index, $P = \left(\alpha \sum_{j=I,F} p_j^{1-\sigma}\right)^{1/(1-\sigma)}$ which we normalize to one without loss of generality. There is a continuum of identical consumers in the interval [0, 1], hence aggregate consumption is:

$$C_j = \alpha Y \left(\frac{p_j}{P}\right)^{-\sigma},\tag{2}$$

where $Y \equiv \int_0^1 Y_n dn$ denotes aggregate income.

Firms in each sector are identical. In a symmetric equilibrium, they all produce an equal share of the total demand for the sector, hence firms may be labelled only by the industry j they belong to. We then have that $C_j = N_j y_j$, where y_j denotes the production of a firm and N_j the number or firms in sector j. N_j is fixed in the short run, while in the long run it responds to changes in market profitability and is determined by a free entry condition.

Using equation (2) and the normalization of the aggregate price index, we have that:

$$p_j = \left(\frac{N_j y_j}{\alpha Y}\right)^{\frac{-1}{\sigma}}.$$
(3)

In this way, as a result of Cournot competition among firms, the elasticity of demand faced by a firm in sector j, σ_j , is positively related to the number of firms operating in that sector as follows:

$$\sigma_j \equiv \sigma_j(N_j) = \sigma N_j. \tag{4}$$

Thus, in this simple framework, we have that the number of firms, N_j , determines the level of competition in sector j. Several alternative ways to model imperfect competition in the good market can be found in the literature, e.g. Blanchard and Giavazzi (2003), Delacroix (2006), Ebell and Haefke (2009), or Felbermayr and Prat (2010). Our main results would not change substantially when using alternative specifications.

Goods' production uses labor as sole input. Recent research on informality has highlighted the fact that informal firms are less productive than formal ones. We allow for different productivity across sectors by defining production function as:

$$y_j = A_j h_j \tag{5}$$

where A_j stands for a (sector-specific) productivity parameter and h_j is the firm's size, that is, the number of workers employed. The size of firms will be endogenously determined in the model. We will see that, in equilibrium, firms in the informal sector are smaller, which is in accordance with the stylized fact described in section 2.

Combining demand function in equation (3) and the production function in (5), goods' market is in equilibrium when:

$$N_j A_j h_j = p_j^{-\sigma} \alpha Y. \tag{6}$$

3.2 The labor market

Empirical evidence indicates that informal workers have on average lower educational attainment levels (see, among others, Gong and Van Soest, 2002, Gong et al, 2004, and Maloney, 2004). Since informality would therefore be more a concern for low than for high skill workers⁵, we choose to focus on identical workers⁶ searching for a job in the formal and in the informal sector

⁵Notice that in the case of developing countries like Brazil, the majority of the population is unskilled.

⁶This is of course a simplification compared to the papers studying the sorting mechanism between the two sectors (e.g. Boeri and Garibaldi, 2006, Albrecht et al., 2009), but our focus is not on explaining sorting patterns across sectors.

simultaneously when unemployed. Furthermore, we assume that both formal and informal sectors are subject to matching frictions in the labor market and that they share the same pool of unemployed workers. These two assumptions depart from other recent works that incorporate search-matching frictions to study informality, which assume a segmented labor market and takes the informal sector as a residual perfectly competitive sector.

In each sector, vacant jobs and unemployed workers are brought together in pairs by a matching function M_j . It maps the number of matches in sector j, M_j , to the total number of job seekers and vacancies in that sector:

$$M_j \equiv M_j(u, v_j) \tag{7}$$

where u and v_j correspond respectively to the mass of job seekers⁷, which is the unemployment rate in the economy, and to the mass of vacancies in the sector. The function M_j features standard properties: it is twice continuously differentiable, increasing and concave in both of its arguments, it is linearly homogeneous, satisfies the Inada conditions and the boundary conditions $M_j(0, v_j) = M_j(u, 0) = 0$ for $u, v_j \ge 0$.

We allow the matching function to be different across sectors to be able to capture their particularities. For instance, firms may rely on different methods to recruit their workers in the two sectors, so that the efficiency of the two matching processes may differ somewhat. It is also often argued that, compared to the formal sector, the informal sector is closer to a competitive market where it takes less time to match. In such a case, the matching process would be more efficient in the informal sector, resulting in a larger number of matches for the same level of inputs in the matching function.

On average, a firm contacts a worker at rate M_j/v_j while a job seeker meets a sector j firm at rate M_j/u . Let $\theta_j \equiv v_j/u$ be the labor market tightness. Linear homogeneity of the matching function allows us to write those contact rates as $M_j/v_j \equiv m_j(\theta_j)$, with $m'_j(\theta_j) < 0$, and $M_j/u = \theta_j m_j(\theta_j)$, which is an increasing function of θ_j . Thus vacancies are filled at rate $m_j(\theta_j)$ in sector j while workers exit unemployment at rate $\sum_{j=F,I} \theta_j m_j(\theta_j)$.

A few remarks are in order. First, differences in job finding rates between the formal and the informal sector can easily be captured with two matching functions having different scale parameters. For instance, in the Cobb-Douglas case, $M_F = \kappa_F u^{\eta} v_F^{1-\eta}$ while $M_I = \kappa_I u^{\eta} v_I^{1-\eta}$, with $\kappa_I \geq \kappa_F$. Second, the assumption of search frictions in both sectors encompasses the particular case of perfect competition in the informal labor market considered in several papers. That would corresponds to the limit case where $\kappa_I \to \infty$ in our framework, i.e. in a fully

 $^{^{7}}$ We assume job seekers are 'truly' unemployed. Alternatively, we could assume that they are in fact self-employed, and that the self employed search for jobs.

competitive labor market, where it takes no time to locate a job offer or to fill a vacancy. Finally, if it took no time to locate a formal job $(\theta_F m_F(\theta_F) \to \infty)$, all workers would be employed in the formal sector. Thus, matching frictions are an important reason for the existence of an informal sector, and the underlying assumption for the existence of the two sectors is that the formal sector is 'sufficiently' frictional.

Matches are dissolved at rate d_j , due either to an exogeneous separation rate s_j between firms and workers or to the exit of firms from the market, which occurs with probability δ_j . Hence, the sector-specific destruction rate is:

$$d_j = \delta_j + s_j (1 - \delta_j) \tag{8}$$

Workers can be either employed or unemployed so that:

$$L_F + L_I = 1 - u \tag{9}$$

where $L_j = N_j h_j$ denotes employment in sector j, and u stands for unemployment. In steadystate equilibrium, the mass of unemployed workers that find a job in a sector has to equal the mass of workers that loose a job in that sector, that is:

$$d_j L_j = \theta_j m_j(\theta_j) u \tag{10}$$

Equation (10) states that when a fraction d_j of the jobs in sector j are destroyed, they are compensated by an inflow $\theta_j m(\theta_j) u$ of job seekers who are recruited in sector j.

3.3 Firms' decisions

Following a growing body of the literature, we depart from the basic matching model by assuming firms can hire more than one worker. This implies that firm size becomes an endogeneous variable which responds to changes in firm's expected profits. This feature of the model allows us to analyze the determinants of the relative size of firms in the two sectors. In particular, firm size depends on the elasticity of substitution σ_j , as we will show below, due to the assumption of imperfect competition in the good market.

Firms choose the number of vacancies and its size so as to maximize expected profits, which can be written as:

$$V_{j}(h_{j}) = \max_{v_{j},h_{j}'} \frac{1}{1+r} \left[p_{j}\left(y_{j}\right) y_{j}\left(h_{j}\right) - w_{j}\left(h_{j}\right) h_{j}\left(1+\tau_{j}\right) - \gamma_{j}v_{j} + (1-\delta_{j})V_{j}\left(h_{j}'\right) \right], \quad (11)$$

where r is the interest rate, γ_j is the cost of a vacancy, τ_j represent taxes on labor costs, and $w_j(h_j)$ is the wage function resulting from the bargaining process, which will be derived in the next section. h_j and h'_j represent the number of workers in current and next periods, respectively. The inverse demand function $p_j(y_j)$ is given by equation (3), while the production function $y_j(h_j)$ is in equation (5). Notice that, in this setting, firms do not take prices as given in the final goods market, as shown by the inverse demand function, and enjoy some bargaining power in the labor market, given by the wage function.

The number of workers next period, h'_{j} , is determined by the following transition function:

$$h'_{j} = m_{j}(\theta_{j})v_{j} + (1 - s_{j})h_{j}, \qquad (12)$$

that is, next period's employment is equal to the number of matches for the vacancies posted plus the number of current workers that remain employed. Thus, firms advertise as many vacancies as necessary in order to hire, in expected value, the desired number of workers next period, taking into account the cost of a vacancy γ_j and the constraints on labor market flows given by the transition function (12).

The optimal number of vacancies posted is such that the marginal contribution of a worker to the firm's expected profit is equal to the expected search cost, that is:

$$(1 - \delta_j)\frac{\partial V_j(h'_j)}{\partial h'_j} = \frac{\gamma_j}{m_j(\theta_j)}.$$
(13)

From the profit function (11), the marginal contribution of a worker to the firm's profit, denoted the envelope condition, can be written as:

$$\frac{\partial V_j(h_j)}{\partial h_j} = \frac{1}{1+r} \left[\frac{\sigma_j - 1}{\sigma_j} p_j A_j - \left(w_j(h_j) + \frac{\partial w_j(h_j)}{\partial h_j} h_j \right) (1+\tau_j) + (1-\delta_j) (1-s_j) \frac{\partial V_j(h'_j)}{\partial h'_j} \right]$$
(14)

where we have used the fact that $\frac{\partial p_j(y_j)}{\partial y_j} \frac{\partial y_j}{\partial h_j} y_j + p_j \frac{\partial y_j}{\partial h_j} = \frac{\sigma_j - 1}{\sigma_j} p_j A_j$ and that $\frac{\partial h'_j}{\partial h_j} = 1 - s_j$. The term $\frac{\sigma_j - 1}{\sigma_j} p_j A_j$ corresponds to marginal revenue to which the marginal costs $\left(w_j(h_j) + \frac{\partial w_j(h_j)}{\partial h_j}h_j\right) \times (1 + \tau_j)$ of expanding the labor force to h_j should be substracted. Marginal costs differs from wage since firms take into account the effect of an additional worker on the wages of previously employed workers.

In steady state firms' size is constant, that is, $h_j = h'_j$. Hence, from equation (13) we have that:

$$\frac{\partial V_j(h_j)}{\partial h_j} = \frac{\partial V_j(h'_j)}{\partial h'_j} = \frac{\gamma_j}{m_j(\theta_j)(1-\delta_j)}.$$
(15)

Substituting the optimal vacancies condition (13) into equation (14), and using the steady state condition (15), we get that:

$$p_j(h_j) = \frac{1}{A_j} \left(\frac{\sigma_j}{\sigma_j - 1} \right) \left[\left(w_j(h_j) + \frac{\partial w_j(h_j)}{\partial h_j} h_j \right) (1 + \tau_j) + \frac{\gamma_j(r + d_j)}{m_j(\theta_j)(1 - \delta_j)} \right]$$
(16)

Equation (16) defines firms' pricing behaviour in steady state, and can be interpreted as a mark-up equation over total labor costs, inclusive of wage and search costs. Firms enjoy some market power on the good market, but also on the labor market, due to the existence of search frictions. In the absence of frictions, price p_j would simply be equal to $\frac{1}{A_j} \left(\frac{\sigma_j}{\sigma_j-1}\right) w_j$. Here, though, the marginal cost of labor also takes into account the existence of recruitment costs and the impact of an additional worker on the wages of the infra-marginal workers, $\frac{\partial w_j(h_j)}{\partial h_j}h_j$. The latter term is negative, as shown in next section. This means that employers exploit decreasing marginal returns in order to reduce the wages of each infra marginal worker. For this reason the term is usually denoted in the literature as the *overemployment* or *overhiring effect*. Alternatively, equation (16) can be interpreted as a labor demand equation which relates the firms' optimal employment and wages choices.

Notice that using the steady-state condition that $\frac{\partial V_j(h_j)}{\partial h_j} = \frac{\partial V_j(h'_j)}{\partial h'_j}$, the envelope condition (14) can alternatively be written as:

$$\frac{\partial V_j(h_j)}{\partial h_j} = \frac{1}{r+d_j} \left[A_j \frac{\sigma_j - 1}{\sigma_j} p_j - \left(w_j(h_j) + \frac{\partial w_j(h_j)}{\partial h_j} h_j \right) (1+\tau_j) \right],\tag{17}$$

which will be useful for the derivation of the wage function.

3.4 Wage Bargaining

Let E_j and U denote respectively the asset values of a worker employed in sector j ($j \in \{F, I\}$) or searching for a job. An unemployed worker enjoys a flow utility z, which may correspond to e.g. a combination of home-production and/or flow utility from leisure enjoyed while unemployed. He has a utility gain of $(E_j - U)$ when he finds a job in sector j, which occurs with probability $\theta_j m(\theta_j)$. Thus, in steady state we have that:

$$rU = z + \theta_F m(\theta_F) \left(E_F - U \right) + \theta_I m(\theta_I) \left(E_I - U \right)$$
(18)

A worker employed in sector j, on his turn, receives a wage w_j and incurs an utility loss of $U - E_j$ when the job is destroyed, which occurs at rate d_j . We then have that:

$$rE_j = w_j + d_j(U - E_j) \tag{19}$$

which implies that the benefit of holding a job in sector j over continued search is equal to the difference between the wage w_j and the worker's reservation product rU, that is:

$$E_j - U = \frac{w_j - rU}{r + d_j}.$$
(20)

Workers are not paid their full marginal product as in the standard neoclassical framework due to a combination of costly search and matching frictions which give rise to rent sharing. Most of the papers which study informality incorporating search frictions assume that wages result from Nash bargaining between one worker and one firm in the sector that experiences search frictions. We assume alternatively that bargaining takes place between a firm and its multiple workers, each worker being treated as the marginal worker. This is a good representation of reality when firms cannot commit to long-term contracts and may renegotiate wages with each worker at any time. This seems an adequate framework to represent a case like the Brazilian one, where job turnover is extremely high (see Gonzaga, 2003).

Furthermore, this interesting alternative assumption has not been implemented yet in the literature studying the composition of employment in terms of formal vs informal jobs. We follow a growing body of the literature that has applied this assumption in studies not related to informality. See, among others, Bertola and Caballero (1994), Stole and Zwiebel (1996), Smith (1999), Cahuc and Wasmer (2001), Delacroix (2006), Cahuc, Marque and Wasmer (2008), Ebell and Haefke (2009), Felbermayr and Prat (2010).

As it will become clear later, bargaining with multiple workers introduces some important differences compared with the standard one-worker-per-firm framework, as under the neo-classical framework where wages equal marginal product. In particular, this gives rise to an overhiring externality according to which firms hire workers above the point where the marginal revenue from hiring the marginal worker equals marginal cost, so as to reduce the wage of all inframarginal workers.⁸

The bargain between firms and the marginal worker yields:

$$(1 - \beta_j) (E_j - U) = \frac{\beta_j}{1 + \tau_j} \frac{\partial V_j(h_j)}{\partial h_j}.$$
(21)

where $\beta_j \in [0, 1]$ can be interpreted as workers' bargaining power. Using equations (17), (20) and (21), after some algebra it is possible to show that the wage w_j is a solution to the following differential equation:⁹

$$w_j(h_j) = (1 - \beta_j)rU + \beta_j \left[\frac{A_j}{1 + \tau_j} \frac{\sigma_j - 1}{\sigma_j} p_j - \frac{\partial w_j(h_j)}{\partial h_j} h_j\right],$$
(22)

which has the following solution:

$$w_j(h_j) = (1 - \beta_j)rU + \beta_j \frac{\sigma_j - 1}{\sigma_j - \beta_j} \frac{A_j p_j(h_j)}{1 + \tau_j}.$$
(23)

Equation (23) can be interpreted as the wage curve, which defines the wage as a weighted average of workers' reservation value rU and of firm's marginal revenue, captured by the term $\frac{\sigma_j - 1}{\sigma_j - \beta_j} \frac{p_j(h_j)A_j}{1 + \tau_j}$

⁸Our framework is fairly general, as it always possible to compare the situation where overhiring is ruled out to the case where it takes place. It is also possible to allow for overhiring in one sector only. This exercise is deferred to section 5.

⁹See appendix for the derivation of equations (22) and (23).

The relation between wages and employment is clear when one evaluates $\frac{\partial w_j(h_j)}{\partial h_j}h_j$. Combining equations (22) and (23) we get:

$$\frac{\partial w_j(h_j)}{\partial h_j}h_j = -\underbrace{\frac{\beta_j}{\sigma_j - \beta_j}}_{\text{overhiring market power}} \underbrace{\frac{\sigma_j - 1}{\sigma_j}}_{\text{market power}} \frac{p_j(h_j)A_j}{1 + \tau_j} < 0$$
(24)

which implies that the bargained wage is a decreasing function of employment. It is noticeable from equation (24), that the wage hinges on an overhiring and a market power term. This is due to the fact that the firm's marginal revenue decreases with the number of workers, since the increased production from hiring an extra worker tends to reduce the price p_j . This effect is taken into account by the firms enjoying some market power. Given that each worker is treated as the marginal worker, hiring one more worker reduces the wage by $\left|\frac{\partial w_j(h_j)}{\partial h_j}\right|$. This leads to the so-called *overhiring externality*.

Notice that the overhiring effect differs across sectors, since they have different market and bargaining powers. Namely, from equation (24), the overhiring externality increases with workers' bargaining power β_j and decreases with competition σ_j . It vanishes when $\beta_j \to 0$ or $\sigma_j \to \infty$. In such limit cases, workers are paid a constant wage: they get their reservation wage in the first case, while the marginal product of a worker is constant under full competition in the second. Such limit cases are more likely to apply to the informal sector, since workers' bargaining power is smaller in the informal sector while competition is more intense than in the formal sector.

We substitute the wage equation (23) and its derivative (24) into the mark-up equation (16) to get:

$$p_{j} = \frac{1}{A_{j}} \frac{\sigma_{j} - \beta_{j}}{\sigma_{j} - 1} \left[rU(1 + \tau_{j}) + \frac{1}{1 - \beta_{j}} \frac{\gamma_{j}(r + d_{j})}{m_{j}(\theta_{j})(1 - \delta_{j})} \right],$$
(25)

which establishes the optimal price set by the firm as a function exclusively of variables exogenous to the firm's decision.

Finally, we substitute price from equation (25) into the wage equation (23) to derive wages also as a function of variables the firm takes as given when taking its decisions:

$$w_{j} = rU + \frac{\beta_{j}}{1 - \beta_{j}} \frac{\gamma_{j}(r + d_{j})}{m_{j}(\theta_{j})(1 - \delta_{j})(1 + \tau_{j})}$$
(26)

Notice that combining equations (16) and (24) we get the equation that determines the optimal employment choice:

$$\left[w_j(h_j)(1+\tau_j) + \frac{\gamma_j(r+d_j)}{m_j(\theta_j)(1-\delta_j)}\right] \frac{\sigma_j - \beta_j}{\sigma_j} = A_j p_j(h_j) \frac{\sigma_j - 1}{\sigma_j}$$
(27)

According to equation (27), firms set employment, and therefore wages, so as to equalize marginal costs to marginal revenue. Marginal revenue, on the right hand side, includes a factor

 $\frac{\sigma_j-1}{\sigma_j} < 1$, due to their market power in the good's market. Marginal costs, on the left hand side of the equation, consist of wages, taxes on labor and expected search costs. It is weighted by an overhiring factor $\frac{\sigma_j-\beta_j}{\sigma_j} < 1$, which establishes that they set h_j above the efficient level where benefit from hiring the marginal worker equals his cost. Firms are willing to do so because they are aware that hiring more workers tends to depress wages paid for their entire workforce. A similar externality is also highlighted in various settings with matching frictions. In our twosector setting, overhiring should be less important in the sector where workers' bargaining power β_j is smaller or where the elasticity σ_j is larger. Typically, that should be the case in informal sectors where there is a larger number of firms and where workers have lower bargaining power¹⁰ (see Camargo, 2003).

4 Equilibrium

4.1 Equilibrium in the short-run

We are now ready to determine the short-run equilibrium where the number of firms in each sector is constant. Given our previous assumptions, having a fixed number of competitors N_j is equivalent to fixing the elasticity σ_j faced by each firm in industry j. Hence a short-run equilibrium is defined for a given value of N_j for each industry, while prices p_j , wages w_j , firm size h_j and sectoral employment $L_j = N_j h_j$, aggregate unemployment $u = 1 - \sum_{j=I,F} L_j$, tightness θ_j and workers' reservation value are endogeneously determined. In the simulations of the model we do comparative statics analysis to investigate the impact of some of the parameters. In particular, we highlight the impact of fiercer competition on all variables in the short run by investigating the impact of changes in the degree of competition $\sigma_j = \sigma N_j$, captured by a change in N_j .

Equations (25) and (26) establish optimal prices and wages as a function of labor market tightness and workers' reservation value. Using the wage bargaining equation (21) and the expression that determines the optimal number of vacancies (13), workers' reservation value from equation (18) can be rewritten as a function of the labor market tightness, as in:

$$rU = z + \sum_{j=F,I} \frac{1}{1+\tau_j} \frac{\beta_j}{1-\beta_j} \frac{\gamma_j \theta_j}{1-\delta_j}.$$
(28)

¹⁰Notice that such an externality is here studied assuming that workers'outside options are fixed. Section 5 studies the impact of such a wage bargaining externality when workers' outside options are endogenous. It is then shown that *overhiring* in the formal sector may translate into underhiring in the *informal* sector. In any case, there are reasons to think that the so-called overhiring externality implies a smaller relative size of the informal sector.

With equation (28), the equations for prices (25) and for wages (26) may also be written as functions of sectoral tightness, as follows:¹¹

$$p_{j}(\theta_{j},\theta_{k}) = \frac{\sigma_{j} - \beta_{j}}{\sigma_{j} - 1} \frac{1}{A_{j}} \left[(1 + \tau_{j}) z + \frac{1 + \tau_{j}}{1 + \tau_{k}} \frac{\beta_{k}}{1 - \beta_{k}} \frac{\gamma_{k}\theta_{k}}{1 - \delta_{k}} + \frac{r + d_{j} + \beta_{j}\theta_{j}m_{j}(\theta_{j})}{(1 - \beta_{j})(1 - \delta_{j})} \frac{\gamma_{j}}{m_{j}(\theta_{j})} \right],$$
(29)
and $w_{j}(\theta_{j},\theta_{k}) = z + \frac{\beta_{j}}{1 - \beta_{j}} \frac{\gamma_{j}(r + d_{j} + \theta_{j}m_{j}(\theta_{j}))}{(1 - \tau_{j})m_{j}(\theta_{j})(1 + \tau_{j})} + \frac{1}{1 + \tau_{k}} \frac{\beta_{k}}{1 - \beta_{k}} \frac{\gamma_{k}\theta_{k}}{1 - \delta_{k}}$
(30)

for $j, k \in \{I; F\}$ and $k \neq j$. It is worth noting that prices and wages in each sector j also depend on the other sector's variables, including labor market tightness θ_k . This is mainly a consequence of our assumption that workers search employment in both sectors simultaneously, which implies that workers' reservation value depends on labor market conditions of both sectors as stated by equation (28), while wages and prices are themselves functions of this reservation value.

We now have to determine labor market tightness in the two sectors (θ_F^*, θ_I^*) . They are determined by the equilibrium conditions in the goods and in the labor markets as follows. First, using equation (6) we get the employment ratio between the informal and formal sectors that satisfy the goods' market equilibrium. We denote it the product market equilibrium (PME) condition:

$$\frac{L_I^*}{L_F^*} = \frac{A_F}{A_I} \left[\frac{p_I \left(\theta_F^*, \theta_I^*\right)}{p_F \left(\theta_F^*, \theta_I^*\right)} \right]^{-\sigma},\tag{31}$$

which defines implicitly the intersectoral allocation of labor as a function of relative prices and relative productivity, an usual property.

Note that the ratio L_I^*/L_F^* is a function of tightness θ_F^* and θ_I^* due to the (positive) dependence of prices p_F and p_I on these variables, as highlighted by equation (29). A rise in θ_j^* , would imply a rise in wages (see equation (26)), translating into a higher price. The quantity consumed thus decreases, resulting in lower employment in the sector. However, as given by (31), the relative labor allocation L_I^*/L_F^* depends on relative (rather than absolute) prices. Since both prices depend positively on θ_F^* and θ_I^* , the impact of a change in these variables on relative prices is ambiguous. It depends on which price is more sensitive to changes in labor market tightness, which is captured by a condition on price elasticities.¹² The comparative statics properties of this relationship is ambiguous as well, since it depends on which price is impacted the most by a change in parameters in equation (31).¹³

¹¹With some abuse of notation, we now write prices and wage as functions of labor market tightness: $p_j(\theta_j, \theta_k)$ and $w_j(\theta_j, \theta_k)$.

¹²Differentiating (31) we get that the ratio L_I^*/L_F^* increases with θ_I^* if and only if $\varepsilon_{p_F/\theta_I} > \varepsilon_{p_I/\theta_I}$. Similarly, the ratio L_I^*/L_F^* decreases with θ_F^* if and only if $\varepsilon_{p_F/\theta_F} < \varepsilon_{p_I/\theta_F}$. Nevertheless, such restrictions may not always hold.

¹³We therefore study the comparative statics on the basis of numerical exercises, and we get monotonic responses of $\frac{L_{\pi}^*}{L_{\pi}^*}$ to changes in the parameters considered. See section 5.

Second, from equation (10) we derive the relative employment in the two sectors that is compatible with equilibrium in the labor market. We get then the labor market equilibrium (LME) condition:

$$\frac{L_I^*}{L_F^*} = \frac{d_F}{d_I} \frac{\theta_I^* m_I(\theta_I^*)}{\theta_F^* m_F(\theta_F^*)}.$$
(32)

which defines the intersectoral allocation of labor as a function of sectoral tightness, efficiency parameter of the matching processes and turnover rates. Hence, the LME condition imply that the informal sector is relatively larger when its own labor market tightness θ_I^* is higher and when the formal sector's tightness θ_F^* is lower. Moreover, the formal sector is larger also when its own destruction rate of jobs is lower and the informal sector's one is higher.

Equalizing the PME and LME relationships (31) and (32), and making use of the price equation (29), we determine a first relationship between θ_F^* and θ_I^* .¹⁴

$$\frac{d_F}{d_I}\frac{\theta_I^* m_I(\theta_I^*)}{\theta_F^* m_F(\theta_F^*)} = \frac{A_F}{A_I} \left[\frac{p_I(\theta_F^*, \theta_I^*)}{p_F(\theta_F^*, \theta_I^*)} \right]^{-\sigma}$$
(33)

Equation (33) establishes the sectoral tightness that satisfy the equilibrium conditions that determine the intersectoral allocation of labor. We then denote it Intersectoral Allocation of Labor curve (IALC).

A second relationship between the two sectoral tightnesses is obtained using the price equation (29) and the definition of the aggregate price index:

$$P^* = 1 = \alpha^{\frac{1}{1-\sigma}} \left[p_I(\theta_I^*, \theta_F^*)^{1-\sigma} + p_F(\theta_I^*, \theta_F^*)^{1-\sigma} \right]^{\frac{1}{1-\sigma}}$$

We get that:

$$1 - \alpha p_I(\theta_I^*, \theta_F^*)^{1-\sigma} = \alpha p_F(\theta_I^*, \theta_F^*)^{1-\sigma}$$
(34)

which defines a decreasing relationship between θ_I^* and θ_F^* . It will be labelled the Price Curve (PC).

The IALC and PC relationships together determine the equilibrium levels of labor market tightness in the two sectors, θ_F^* and θ_I^* , by means of a fixed point argument. The equilibrium is unique provided the IALC relationship evolves monotonically with respect to θ_I^* and θ_F^* , as represented in Figure 5. The numerical simulation in the next section checks this monotonicity, and Figure 13 depicts the corresponding equilibrium.

Once having determined equilibrium values for labor market tightness θ_I^* and θ_F^* , all other variables of the model follow: prices $p_j^* \equiv p_j(\theta_I^*, \theta_F^*)$ and wages $w_j^* \equiv w_j(\theta_I^*, \theta_F^*)$ are determined

¹⁴As mentioned above, the relationship is not necessarily monotonous. We however check in our simulations that this condition is satisfied.

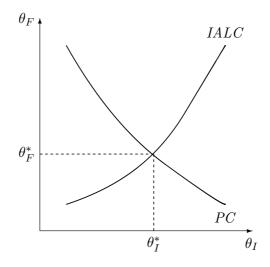


Figure 5: Unique Equilibrium

as a function of tightness in equations (29) and (30). Workers' reservation product rU^* is also a function of tightness as a result from (28). As for sectoral employment levels, the labor market equilibrium conditions (9) and (10) imply:

$$L_j^* = \left[1 + \frac{d_j}{\theta_j^* m(\theta_j^*)} + \frac{d_j}{d_k} \frac{\theta_k^* m_k(\theta_k^*)}{\theta_j^* m_j(\theta_j^*)}\right]^{-1}, \text{ for } j, k \in \{F, I\}, \text{ and } k \neq j$$
(35)

$$u^* = 1 - L_F^* - L_I^*, (36)$$

and, by definition, $v_j^* = \theta_j^* u^*$ while $h_j^* = L_j^*/N_j$, where N_j can be treated as a parameter in the short run, and will be endogenized in the longer run.

From equation (35), employment in a sector is an increasing function of its own tightness and a decreasing function of the other sector's tightness. The intuition is the following. If, for instance, tightness θ_j^* increases in a sector, workers will find jobs in that sector more easily, thus increasing employment in that sector. Then, from (36), it turns out that unemployment decreases when employment increases in formal or informal sectors.

Finally, in equilibrium total income equals total product, hence:

$$Y^* = \sum_{j=I,F} A_j p_j \left(\theta_j^*, \theta_k^*\right) L_j \left(\theta_j^*, \theta_k^*\right).$$
(37)

Formal and informal sectors are interdependent for basically two reasons : (i) in equilibrium, demand for goods and therefore sectors' relative size depend on relative prices, as it is clear from equation (31); (ii) workers search for jobs in both sectors, as established by equation (18). As a result, a change in sector-specific parameters affects both sectors, as will be shown in the next section through numerical exercises.¹⁵

4.2 Long-run general equilibrium

The next step is to determine the long run equilibrium in which the number of firms in each industry endogenous. The timing of events is the following. At the beginning of a period firms decide whether enter the market. If they enter they pay an entry cost, c_j , on top of the cost of posting vacancies in a number sufficient to recruit the desired amount of workers.¹⁶ Business is then started and profits are received at the end of that period/begining of the next period.

Entry costs entail direct administrative costs as well as indirect costs due to administrative delays. Several of the entry costs do not apply to the informal sector, such as, for instance, the official registration to comply with legislation. Although it would be fair to say that barriers to entry are essentially a problem in the formal sector, informal firms may still incur in entry costs since it may take some time and resources to set up a business in this sector. It is then reasonable to assume that $0 \le c_I < c_F$.

In equilibrium, the free entry condition establishes that the costs of setting a business must equal its profits, as in:

$$c_j + \frac{\gamma_j h_j^*}{m_j(\theta_j^*)} = \frac{1+r}{r+\delta_j} \pi_j^*, \text{ for } j \in \{I, F\},$$
(38)

where the second term in the left-hand side corresponds to the cost of posting vacancies to hire the desired amount of labor h_i^* , and π_i^* stands for profits, which is given by:

$$\pi_{j}^{*} = p_{j}^{*}A_{j}h_{j}^{*} - w_{j}^{*}h_{j}^{*}(1+\tau_{j}) - \gamma_{j}v_{j}^{*}$$

$$= p_{j}^{*}A_{j}h_{j}^{*} - w_{j}^{*}h_{j}^{*}(1+\tau_{j}) - \gamma_{j}s_{j}h_{j}^{*}/m_{j}(\theta_{j}^{*}).$$
(39)

In the previous section we have derived all short run variables as functions of labor market tightness θ_I^* and θ_F^* , which are themselves parameterized by the number of firms operating in each sector, N_I and N_F . Hence, in a long run equilibrium, all variables are defined as functions of N_I and N_F and equation (38) closes the model.

Firms' profit opportunities decline with the number of firms operating in the market N_j^* since with more firms there is more competition and lower markups. Under free entry, a rise in

¹⁵The case with identical sectors is studied in the appendix. In that case, the IALC curve becomes the 45° line, and only the PC curve with $\theta_I = \theta_F$ shifts as parameters change.

¹⁶Notice that in our setup, firms jump to their steady state size when they enter the market. This is a consequence of our assumption of linearity of adjustment costs. See Bertola and Caballero (1994) for a model with convex costs. See also Acemoglu and Hawkins (2010) for an alternative framework where firms cannot hire a large number of workers in each period.

the left hand side of the free entry condition (38), for instance, due to an increase in entry costs c_j or in hiring costs $\frac{\gamma_j h_j^*}{m_j(\theta_j^*)}$ must be compensated by an equal rise of the right hand side of (38), i.e. higher profits, which is obtained by a smaller equilibrium number of firms.

5 Numerical simulations

5.1 Parametrization and calibration

We choose parameters with two criteria in mind: (i) they have to be realistic and coherent with the values usually used in the literature, (ii) the values of endogeneous variables stemming from the simulations have to be realistic and/or comparable with the values found in previous studies. We choose the Brazilian economy to guide our parametrization. Brazil is a large developing country with a sizeable informal sector, with the advantage of having high quality micro data available, which has already been exploited in a number of empirical studies. Hence, we have both access to data and to other studies that have worked on them.

Our reference period is a month and we use 2003 as reference year. The discount rate r is set to 0.6434% which correspond to an annual rate of 8% as in Heckman and Pagès (2003). All relevant variables and parameters are allowed to differ between the formal and the informal sectors. Informal sector firms are assumed to be less productive than formal ones, and their productivity is normalized to one. The productivity parameter in the formal sector is 2, capturing a productivity differential of 100% between the two sectors, as used by other studies (see, for instance, Ulyssea, 2009). In terms of our notation, we have then that $A_F = 2$ and $A_I = 1$.

In a recent study, Bartelsman, Haltiwanger, and Scarpetta (2009) estimate that the annual exit rate for Brazilian firm ranges between 5% to 10%, and they indicate that exit rate is higher among smaller firms. Since firms are on average smaller in the informal sector than in the formal one, we use the lower bound of the interval to define firms' exit rate in the formal sector and, conversely, the upper bound to define firms' exit rate in the informal sector. It follows that the monthly values for the two parameters are set to $\delta_F = 0.0041$ and $\delta_I = 0.0080$ which is consistent with the intuition that on average firms' turnover is higher in the informal sector, i.e. $\delta_F < \delta_I$. Labor turnover is higher in the informal sector $d_F < d_I$. We choose the parameters to be equal to $d_F = 0.0221$ and $d_I = 0.0102$ which correspond to an annual rate of 13% and 30% as in Heckman and Pagès (2003) and Ulyssea (2009). Finally, making use of equation (8), the exogenous separation rates are set to $s_F = 0.0062$ and $s_I = 0.0142$ respectively.

The elasticity of the matching function is set to one half, as usual in the literature (Petrongolo and Pissarides, 2001, Shimer, Rogerson and Wright, 2005) while the scale parameter of the

Parameter	Sector		Formal/informal	Description		
	Formal	Informal				
A_j	2	1	2	Productivity		
δ_j	0.41%	0.80%	0.51	Firms exit rate		
d_{j}	1.02%	2.21%	0.46	Matches dissolution rate		
γ_j	1.1	0.45	2.44	Cost of a vacancy		
κ_j	0.0475	0.1	0.48	Matching function parameter		
eta_j	0.45	0.15	3	Workers bargaining power		
$ au_j$	30%	0	-	Tax on labor costs		
c_j	2.5	0.5	5	Entry cost		
General parameters						
r	0.65%		5%	Discount rate		
σ	2.05		5	Elasticity of substitution		
lpha	0.5		5	Utility function parameter		
z	0.05		5	Workers reservation value		

 Table 2: Baseline Parameters

matching function is set to target an unemployment rate of approximatively 12.5% as in the data (See section 2). According to Camargo (2005) the bargaining power in the informal sector is approximately 1/3 of that in the formal sector. Those parameters can then be set to $\beta_F = 0.45$ and $\beta_I = 0.15$, as in Ulyssea (2009). By definition, the labor tax rate is nil in the informal sector and we set the formal tax rate equal to 30% which is consistent with the value reported in the World Doing Business Indicators for social security contributions and payroll taxes.

Keeping in mind that firms in informal sectors face lower (if any) entry and flow costs $(c_F > c_I \text{ and } \gamma_F > \gamma_I)$, we set the remaining free parameters so as: (i) to replicate the size of the informal sector; (ii) to get a reasonable wage premium $(w_F > w_I)$; (iii) to have a faster (more efficient) matching process informal sectors $(m_F(.) < m_I(.))$; (iv) to have more firms in the informal sector $(N_F < N_I)$ but with a lower size $(h_F > h_I)$. Baseline parameters are reported in Table 2.

5.2 Results

The result of our numerical exercise matches our targets in terms of aggregate variables, with an unemployment rate around 12% and an informal sector representing 40% of total employment. Wages are approximately 18% higher in the formal sector compared to the informal one, which is roughly consistent with the lower bound of estimated wage differentials between the two sectors,

			-	
Variable	Sector		Formal/informal	Description
	Formal	Informal		
w_j	0.91	0.77	1,18	Wage
$ heta_j$	0.69	2.18	0.51	Labor market tightness
n_j	3.12	5.55	0.46	Number of firms
h_j	0.15	0.07	2.44	Firm size
σ_{j}	6.40	11.37	0.48	Elasticity of demand for a firm
π_j	0.05	0.02	3	Profits

 Table 3: Main endogenous variables

as presented in section 2. Almost similar patterns can be found in Bargain and Kwenda (2009) and Tannuri-Pianto and Pianto (2002) for quantile regressions.

The job finding rate is two times larger in the informal than in the formal sector, which is larger than the differences found in section 2, but is consistent with the viewpoint taken in most existing studies where finding a job in the informal sector is easier than in the formal one (see, e.g. Zenou, 2008, Ulyssea, 2009).

Also consistent with the evidence, there are fewer and larger firms in the formal than in the informal sector as argued in Rauch (1991) and discussed in Tybout (2000). More accurately, we find formal firms to be approximately two times larger than informal ones. Correspondingly, informal firms are approximatively two times more numerous in the informal sector. The resulting price elasticity of demand is around 6 in the formal sector compared to about 11 in the informal one. As a consequence, profits are higher in the formal sector. This also means that the aggregate elasticity stands somewhere between those two values. Having different values for the elasticity is a desirable feature of our model. This also means that the various externalities stemming from market and bargaining powers are of different magnitude across sectors. Benchmark values are summarized in Table 3. In addition, a representation of the equilibrium is given on Figure 13 in Appendix certifying the key IALC condition is monotonic.

5.3 Short run analysis

Competition in the formal sector The number of firms in each sector is fixed in the short-run. We first examine the impact of a change in the number of firms in the formal sector on the main variables of the model. With this exercice we are able to understand the effect of an exogenous shock on relative competitiveness between the formal and informal sectors. For each figure, we have depicted two cases: one allowing for overhiring (letting $\frac{\sigma_j - \beta_j}{\sigma_j} < 1$, the general case, represented by the continuous line) and the other ruling it out (that is, imposing

 $\frac{\sigma_j - \beta_j}{\sigma_j} = 1$, the dashed line). We first discuss the case with overhiring, and in the next sub-section we compare it to the case with no overhiring.

Figure 6 about here

Figures 6 and 7 depict how the economy reacts to an exogenous variation of +/-20% of the number of firms in the formal sector compared to the baseline case. The effect is unambiguously (i) a fall in unemployment, though this effect is of moderate magnitude, (ii) a marked rise in the relative size of the formal sector in total employment, though (iii) the relative size of each firm in the formal sector tends to decrease. Finally, it can be seen that (iv) each formal firm pays a relatively higher wage compared to the informal sector when competition in the formal sector becomes fiercer.

Figure 7 about here

These results can be understood by looking at labor market tightnesses and prices. We see that a rise in competition in the formal sector affects tightness in opposite ways across sectors: tightness increases in the formal sector (θ_F) , while it decreases in the informal sector (θ_I) . Therefore, this suggests that this is mainly a result of an upward move of the IALC curve in the (θ_I, θ_F) space, assuming that the IALC relationship is monotonically increasing. This results in a rise in p_I and a fall in p_F , so that the relative price p_I/p_F goes up. The increase in informal sector relative price explains the fall in relative employment in that sector observed in Figure 6, since $L_I/L_F = (A_F/A_I) (p_I/p_F)^{-\sigma}$, from the PME condition (31). In addition, we see from Figure 7 that this change in relative employment corresponds to a rise in formal sector employment L_F and a fall in informal sector employment L_I .

The decrease in the relative size of formal sector firms corresponds to a fall in firm size in both sectors, as shown in Figure 7. Employment in sector j is equal to $L_j = N_j \times h_j$. In this exercise, the number of firms is fixed in the informal sector. Hence, the fall in sectoral employment L_I translates into a fall in firm size h_I . For the formal sector, total employment L_F rises, but so does the number of firms N_F . The fact that firm size decreases in that sector means that the first effect dominates the latter.

Figure 7 also shows that the change in relative wages corresponds to a rise in wages in both sectors. This is the result of two opposite effects, since θ_F goes up while θ_I goes down. We can therefore conclude that the rise in θ_F induces a rise in both wages, which dominates the negative effect of the fall in θ_I .

We can conclude that overall, if the formal sector were more similar to the informal one in terms of the degree of competition, then aggregate employment would be slightly higher while the informal sector would represent a significantly lower share of total employment. Wages would increase in both sectors, with a relatively larger increase in the informal sector. Firms' profits, however, would be negatively impacted.

The role of wage bargaining externality We now compare the cases with and without overhiring, when there is an increase in the number of formal sector firms. It turns out that : (i) unemployment is lower in the presence overhiring, compared to the case with no overhiring, as expected. In relative terms, we also see from Figure 6 that the impact of overhiring is larger in the formal sector. (ii) The relative size of the formal sector in total employment is higher, (iii) formal firms are larger and (iv) they pay higher relative wages with overhiring compared to without. Informal firms, on the other hand, are smaller in the presence of overhiring.

These results can be understood by comparing tightnesses and prices with and without overhiring in the previous figures. We see that tightness is larger in the formal sector and lower in the informal sector with overhiring. Otherwise stated, overhiring in the formal sector $(\theta_F^{oh} \ge \theta_F^{nooh})$ translates into underhiring in the informal sector $(\theta_I^{oh} \le \theta_I^{nooh})$. While the wage bargaining externality studied in sub-section 3.4 takes place in both sectors, it leads to overhiring in the formal sector, but to underhiring in the informal one, as a result of the interplay between the two sectors¹⁷.

Namely, the opposite moves in θ_I and θ_F with and without overhiring suggest that the IALC curve when overhiring should be above the same curve when overhiring takes place in the (θ_I, θ_F) space.

As a result, the price p_I is larger with than without overhiring while the converse holds for p_F , so that the price ratio p_I/p_F is larger, leading to a smaller relative size of the informal sector $L_I/L_F = (p_I/p_F)^{-\sigma}$ with than without overhiring as depicted in Figure 8. In a nutshell, the so-called overhiring externality leads to higher aggregate employment and a lower proportion of informal jobs in total employment.

5.4 Long run analysis

Entry costs We now study the long-run impact of a change in entry costs, in the formal sector c_F , driven by changes in product market regulation for instance, on unemployment u, the share

¹⁷Notice that this result contrasts with what would prevail if the two sectors where perfectly identical. Such a case is studied in the appendix where we show that tightness should be larger in the two sectors with than without overhiring.

of informal employment L_I/L_F , relative firms' size h_I/h_F , and relative wages w_I/w_F .

An increase in formal sector entry costs would decrease the number of formal sector firms in the long-run. Hence, the long-run impacts of increasing entry costs are very similar qualitatively to the impact of decreasing the number of firms in the formal sector studied in the previous subsection.

Figure 8 about here

The quantitative effects are, however, not exactly the same, since an increase in entry costs in the formal sector reduces the number of firms operating in both sectors, not only in the formal one. As a result, price elasticities decrease for firms in both sectors. This implies that even if the effects do not differ qualitatively between figures 6 and 8, they should be somewhat different in quantitative terms since price elasticities are slightly different. In addition, lower price elasticities also imply larger profits, especially in the formal sector. The impact is then larger on the formal sector than on the informal one, as can be seen from Figure 9 that shows that relative price elasticity $\sigma_I/\sigma_F = N_I/N_F$ increases with entry costs.

Figure 9 about here

This has some noticeable consequences on the labor market. Formal employment decreases with higher entry costs in the formal sector, while informal employment increases. Unemployment, on its turn, increases. From these results, we can conclude that unemployment increases since the rise in informality is not sufficient to compensate the fall in formal employment.¹⁸ Finally, changes in sectoral employment also have an impact on firms'size in each sector:

Overall, it turns out that a decrease in c_F , due to e.g. a reduction in product market regulation strictness, would lead to lower unemployment and a smaller share of informal jobs in total employment. Wages would then be higher in both sectors, with a smaller wage ratio w_I/w_F . Notice that the reduction in unemployment and informality in Brazil observed over the past decade cannot be explained by a lessening of PMR, since it was accompanied by a rise the relative wages in the informal sector.

Bargaining power We now study the long-run impact of a change in workers bargaining power in the formal sector β_F on unemployment u, share of informal employment L_I/L_F , relative firms' size h_I/h_F , and relative wages w_I/w_F . Figures 10 and 12 display how the economy reacts

¹⁸Notice that while this is true in our numerical exercise, it is not necessarily the case for alternative numerical configurations.

to a (quite large) exogenous change of workers' bargaining power in the formal sector, which ranges from 0.35 to 0.55. The long-run impact of increasing workers' bargaining power is a combination of its direct impact and of its impact on the number of firms in each sector in the long-run equilibrium, n_I and n_F . Higher workers' bargaining power decreases profits, which, in turn, should lead to a smaller number of firms. The effect is larger in the formal sector, as can be seen from Figure 12, where the relative elasticity $\sigma_I/\sigma_F = n_I/n_F$ increases.

The effect is unambiguously (i) a rise in unemployment, (ii) a rise in informal employment relative to formal employment and (iii) a rise in the relative size of informal firms compared to formal firms, and (iv) a decrease in relative wages w_I/w_F .

Figure 10 about here

These results can be understood with the analysis of the impact of β_F on tightnesses and prices as depicted on Figure 11. A rise in bargaining power β_F results in a fall in tightness for both sectors, θ_I and θ_F . This suggests a downward move of the PC curve in the (θ_I, θ_F) space. This leads to a fall in the price in the informal sector p_I . The price p_F , however, increases despite lower tightness, as a result of the rise in labor costs due to higher bargaining power of the sector's workers.

Figure 11 about here

In turn, the relative price p_I/p_F goes down, which explains the rise in $L_I/L_F = (A_F/A_I) (p_I/p_F)^{-\sigma}$ in Figure 10. Wages increase in both sectors, in spite of their fall in tightness: the rise in bargaining power more than compensates the fall in tightnesses. Wages increase by a larger amount in the formal sector, so that relative wages w_I/w_F decrease. Note that, as shown in Figure 10, formal sector employment decreases when their workers have higher bargaining power. In the informal sector, on the contrary, a higher β_F would increase employment. This translates in changes in firms' size in each sector as follows. In the formal sector, firms size h_F decreases as a result of the fall in formal employment $N_F h_F$. The opposite is true for the informal sector: its total employment increases $N_I h_I$, resulting in larger firms h_I . Unemployment, on its turn, always increases with β_F , meaning that the rise in informal employment does not compensate the fall in formal employment.

Figure 12 about here

Overall, it turns out that if the formal sector were more similar to the informal one in terms of bargaining power (lower β_F , due to a reduction in labor market deregulation, for instance), then unemployment would be lower, and the informal sector would represent a lower share of total employment. Moreover, the wage ratio w_I/w_F would increase. This set of effects is compatible with the stylized facts observed for the Brazilian economy since 2002: unemployment and informality decrease, while informal sector relative wage increased.

6 Conclusion

Using a matching model with large firms similar in spirit to Delacroix (2006) and Ebell and Haefke (2009), we have studied the impact of product and labor market regulations on equilibrium unemployment, the size of formal and informal sectors and wages. Our model endogenously generates a less competitive formal sector, which a common assumption taken by previous literature. In this setting, we have shown that a fall in PMR strictness (captured by a fall in administrative barriers to entry in the formal sector) reduces the size of the informal sector and unemployment while it raises wages. Conversely, a fall in LMR (captured by a fall in workers' bargaining power in the formal sector) reduces both unemployment and informality while it reduces wages. For policy purposes, this means that it is possible to reduce informality without increasing unemployment or wages by reducing PMR instead of LMR strictness, or by reducing both simultaneously. Notice that in this case, although wages would increase, wage inequality would increase with the rise in the formal sector wage premium. Finally, we consider the effects of wage bargaining in both sectors, which leads to 'overhiring' in the formal sector. This translates into a smaller relative size of the informal sector.

References

- Acemoglu, D. and W. Hawkins, "Wages and Employment Persistence with Multi-worker Firms," *MIT mimeo*, 2010.
- Albrecht, J., L. Navarro, and S. Vroman, "Modeling the Effects of Labor Market Reforms in a Developing Economy," *The Economic Journal*, 2009, *119*, 1105–1129.
- Badaoui, E. El, E. Strobl, and F. Walsh, "The formal sector wage premium and firm size," Journal of Development Economics, 2010, 91 (1), 37–47.
- Bargain, O. and P. Kwenda, "Is Informality Bad? Evidence from Brazil, Mexico and South Africa," *IZA Discussion Paper No. 4711*, 2010.
- Bertelsman, E., J. Haltiwanger, and S. Scarpetta, "Measuring and Analyzing Cross-Country Differences in Firm Dynamics," in Producer Dynamics, University of Chicago Press, 2009.
- Bertola, G. and R.J. Caballero, "Cross-sectional efficiency and labour hoarding in a matching model of unemployment," *The Review of Economic Studies*, 1994, 61 (3), 435–456.
- Blanchard, O. and F. Giavazzi, "Macroeconomic Effects of Regulation and Deregulation in Goods and Labor Markets," *Quarterly Journal of Economics*, 2003, 118 (3), 879–907.
- Boeri, T. and P. Garibaldi, "Shadow sorting," in NBER International Seminar on Macroeconomics Series, MIT Press, 2005.
- Bosch, M. and W. Maloney, "Gross Worker Flows in the Presence of Informal Labor Markets: Evidence from Mexico, 1987-2002," *IZA Discussion Paper No. 2864*, 2007.
- _, E. Goni, and W. Maloney, "the determinants of rising informality in brazil: evidence from gross worker flows," *IZA Discussion Paper No. 2970*, 2007.
- Botero, J.C., S. Djankov, R. La Porta, F. Lopez de Silanes, and A. Shleifer, "The Regulation of Labor," *Quarterly Journal of Economics*, 2004, 119 (4), 1339–1382.
- Cahuc, P. and E. Wasmer, "Does Intrafirm Bargaining matters in the Large Firm's Matching Model," *Macroeconomic Dynamics*, 2001, 5, 742–747.
- -, F. Marque, and E. Wasmer, "A Theory of Wages and Labor Demand with Intra-Firm Bargaining and Matching Frictions," *International Economic Review*, 2008, 49 (3), 943–972.
- Camargo, J.M., "Fake contracts: justice and labor contracts in Brazil," in The Third Dimension of Labor Markets: Demand, Supply And Institutions in Brazil, Nova Science Publishers, 2005.

- **Delacroix, A.**, "A multisectorial matching model of unions," *Journal of Monetary Economics*, 2006, 53 (3), 573–596.
- Djankov, S., R. La Porta, F. Lopez de Silanes, and A. Shleifer, "The Regulation of Entry," *Quarterly Journal of Economics*, 2002, 117 (1), 1–37.
- Ebell, M. and C. Haefke, "Product Market Deregulation and the US Employment Miracle," *Review of Economic Dynamics*, 2009, 12 (3), 479–504.
- Felbermayr, G.J. and J. Prat, "Product market regulation, firm selection and unemployment," *Journal of the European Economic Association, Forthcoming*, 2010.
- Fugazza, M. and J.F. Jacques, "Labor market institutions, taxation and the underground economy," *Journal of Public Economics*, 2004, 88 (1-2), 395–418.
- Gong, X., A. Van Soest, and E. Villagomez, "Mobility in the urban labor market: a panel data analysis for Mexico," *Economic Development and Cultural Change*, 2004, 53 (1), 1–36.
- and _ , "Wage differentials and mobility in the urban labour market: a panel data analysis for Mexico," *Labour Economics*, 2002, 9 (4), 513–529.
- Gonzaga, G, "Labor Turnover and Labor Legislation in Brazil," *Economía*, 2003, 4 (1), 165–222.
- Harris, J.R. and M. Todaro, "Migration, unemployment and development," American Economic Review, 1970, 60 (1), 126–142.
- Heckman, J.J. and C. Pagés, "Law and employment: Lessons from Latin America and the Caribbean," *NBER Working Paper No. 10129*, 2003.
- Maloney, W.F., "Does informality imply segmentation in urban labor markets? Evidence from sectoral transitions in Mexico," *The World Bank Economic Review*, 1999, 13 (2), 275–302.
- _, "Informality revisited," World Development, 2004, 32 (7), 1159–1178.
- Mortensen, D.T. and C.A. Pissarides, "Job creation and job destruction in the theory of unemployment," *The Review of Economic Studies*, 1994, 61 (3), 397–415.
- Neri, M., "Empregos e Negócios Informais: Subsídios para Políticas," Mercado de Trabalho, 2000, 14, 5–8.
- **Petrongolo, B. and C.A. Pissarides**, "Looking into the black box: A survey of the matching function," *Journal of Economic Literature*, 2001, *39* (2), 390–431.
- Pissarides, C.A., Equilibrium unemployment theory, the MIT press, 2000.

- **Pratap, S. and E. Quintin**, "Are labor markets segmented in Argentina? A semiparametric approach," *European Economic Review*, 2006, 50 (7), 1817–41.
- Rauch, J.E., "Modelling the informal sector formally," *Journal of Development Economics*, 1991, 35 (1), 33–47.
- Rogerson, R., R. Shimer, and R. Wright, "Search-theoretic models of the labor market: A survey," *Journal of Economic Literature*, 2005, 43 (4), 959–988.
- Satchi, M. and J. Temple, "Labor markets and productivity in developing countries," *Review* of *Economic Dynamics*, 2009, *12* (1), 183–204.
- Schneider, F. and D.H. Enste, "Shadow economies: Size, causes, and consequences," *Journal* of economic literature, 2000, 38 (1), 77–114.
- Smith, E., "Search, concave production, and optimal firm size," *Review of Economic Dynamics*, 1999, 2 (2), 456–471.
- Stole, L.A. and J. Zwiebel, "Intra-firm bargaining under non-binding contracts," *The Review* of Economic Studies, 1996, 63 (3), 375–410.
- Tannuri-Pianto, M. and D. Pianto, "Informal Employment in Brazil A Choice at the Top and Segmentation at the Bottom: A Quantile Regression Approach," Anais do XXIV Encontro Brasileiro de Econometria, 2002, 2.
- **Tybout, J.R.**, "Manufacturing firms in developing countries: How well do they do, and why?," *Journal of Economic literature*, 2000, 38 (1), 11–44.
- **Ulyssea, G.**, "Regulation of entry, labor market institutions and the informal sector," *Journal of Development Economics*, 2009, *91* (1), 87–99.
- **Zenou, Y.**, "Job search and mobility in developing countries. Theory and policy implications," Journal of Development Economics, 2008, 86 (2), 336–355.

7 Technical Appendix

7.1 Wage determination

Substituting equations (17) and (20) into equation (21) we get:

$$(1-\beta_j)\frac{w_j - rU}{r+d_j} = \frac{\beta_j}{(r+d_j)(1+\tau_j)} \left[A_j \frac{\sigma_j - 1}{\sigma_j} p_j - \left(w_j(h_j) + \frac{\partial w_j(h_j)}{\partial h_j} h_j \right) (1+\tau_j) \right]$$

or

$$w_j = (1 - \beta_j)rU + \frac{\beta_j}{1 + \tau_j} \left[A_j \frac{\sigma_j - 1}{\sigma_j} p_j - \frac{\partial w_j(h_j)}{\partial h_j} h_j (1 + \tau_j) \right]$$

or

$$\frac{\partial w_j(h_j)}{\partial h_j} + \frac{1}{\beta_j h_j} w_j - \frac{(1-\beta_j)rU + \beta_j \frac{\sigma_j - 1}{\sigma_j (1+\tau_j)} p_j A_j}{\beta_j h_j} = 0$$
(40)

which defines the wage w_j as a solution to a differential equation of the form $\frac{\partial w_j}{\partial h_j} + F(h_j)w_j(h_j) + G(h_j) = 0$, with $F(h_j) = \frac{1}{\beta_j h_j}$ and $G(h_j) = -\frac{(1-\beta_j)rU+\beta_j\frac{\sigma_j-1}{\sigma_j(1+\tau_j)}p_jA_j}{\beta_j h_j}$. Equation (40) admits as a solution

$$w_j(h_j) = \left[K - \int_0^{h_j} \frac{G(\zeta)}{H(\zeta)} d\zeta\right] H(h_j) \tag{41}$$

where H(.) solves the homogeneous equation $dH/dh_j + F(h_j)H(h_j) = 0$ which can be rewritten

$$\frac{dH/dh_j}{H(h_j)} = -F(h_j) \text{ or } h_j \frac{dH/dh_j}{H(h_j)} = -1/\beta_j$$

Thus

$$H(h_j) = h_j^{-1/\beta_j}$$

As in Cahuc and Wasmer (2001), we assume the wage w_j is bounded at $h_j = 0$, which implies K = 0 in equation (41). w_j can then be rewritten as:

$$w_{j}(h_{j}) = h_{j}^{-1/\beta_{j}} \int_{0}^{h_{j}} \zeta^{1/\beta_{j}-1} \left[\frac{(1-\beta_{j})}{\beta_{j}} rU + \frac{\sigma_{j}-1}{\sigma_{j}(1+\tau_{j})} p_{j}(\zeta) A_{j} \right] d\zeta$$

$$= (1-\beta_{j}) rU + \beta_{j} \frac{\sigma_{j}-1}{\sigma_{j}(1+\tau_{j})} h_{j}^{-1/\beta_{j}} A_{j} \int_{0}^{h_{j}} \zeta^{1/\beta_{j}-1} p_{j}(\zeta) d\zeta$$

Integrating by parts and using the fact that $dp_j/d\zeta = -p_j/\sigma_j\zeta$ according to equation (3), so that $\int_0^{l_j} \zeta^{1/\beta_j-1} p_j(\zeta) d\zeta = \frac{\sigma_j \beta_j}{\sigma_j - \beta_j} h_j^{1/\beta_j} p_j(h_j)$. This leads to equation (23):

$$w_j(h_j) = (1 - \beta_j)rU + \beta_j \frac{\sigma_j - 1}{\sigma_j - \beta_j} \frac{A_j p_j(h_j)}{(1 + \tau_j)}$$

7.2 Summary of equilibrium relationships

7.2.1 Short-run equilibrium

A short-run equilibrium is defined as a tuple $(rU^*, p_j^*, w_j^*, L_j^*, u^*, \theta_j^*, v_j^*, h_j^*, C_j^*, Y^*)$, with j = I, F, for a given value of N_j for each industry.

Workers' Reservation wage.

$$rU^* = z + \sum_{j=F,I} \frac{1}{1 + \tau_j} \frac{\beta_j}{1 - \beta_j} \frac{\gamma_j \theta_j^*}{1 - \delta_j}$$
(42)

Prices.

$$p_{j}^{*} \equiv p_{j}\left(\theta_{j}^{*},\theta_{k}^{*}\right) = \frac{\sigma_{j}-\beta_{j}}{\sigma_{j}-1}\frac{1}{A_{j}}\left[\left(1+\tau_{j}\right)z+\frac{1+\tau_{j}}{1+\tau_{k}}\frac{\beta_{k}}{1-\beta_{k}}\frac{\gamma_{k}\theta_{k}^{*}}{1-\delta_{k}}+\frac{r+d_{j}+\beta_{j}\theta_{j}^{*}m_{j}\left(\theta_{j}\right)}{\left(1-\beta_{j}\right)\left(1-\delta_{j}\right)}\frac{\gamma_{j}}{m_{j}\left(\theta_{j}^{*}\right)}\right]$$

$$(43)$$

Wages.

$$w_j^* \equiv w_j \left(\theta_j^*, \theta_k^*\right) = z + \frac{\beta_j}{1 - \beta_j} \frac{\gamma_j \left(r + d_j + \theta_j^* m_j \left(\theta_j^*\right)\right)}{(1 - x_j) m_j \left(\theta_j^*\right) (1 + \tau_j)} + \frac{1}{1 + \tau_k} \frac{\beta_k}{1 - \beta_k} \frac{\gamma_k \theta_k^*}{1 - \delta_k} \tag{44}$$

for $j \in \{I, F\}$ and $k \neq j$. Aggregate Price Index.

$$P^* = 1 = \left[\alpha p_I^{*1-\sigma} + \alpha p_F^{*1-\sigma}\right]^{1/(1-\sigma)}$$

labor Market Flow Equilibrium.

$$L_j^* = \left[1 + \frac{d_j}{\theta_j^* m(\theta_j^*)} + \frac{d_j}{d_k} \frac{\theta_k^* m_k(\theta_k^*)}{\theta_j^* m_j(\theta_j^*)}\right]^{-1}, \text{ for } j = F, I,$$
(45)

$$u^* = 1 - L_F^* - L_I^* \tag{46}$$

$$v_j^* = \theta_j^* u^* \tag{47}$$

Firms' size.

$$h_j^* = L_j^* / N_j \equiv h_j(\theta_j^*, \theta_k^*) \tag{48}$$

where $j \in \{I, F\}$ and $k \neq j$, and where N_j can be treated as a parameter in the short run, and will be endogenized in the longer run. **Product Market equilibrium.**

$$C_{j}^{*} = (p_{j}^{*})^{-\sigma} \alpha Y^{*} = A_{j} L_{j}^{*}$$
(49)

Aggregate Income.

$$Y^* = \sum_{j=I,F} A_j p_j \left(\theta_j^*, \theta_k^*\right) L_j \left(\theta_j^*, \theta_k^*\right).$$
(50)

7.2.2 Long-run equilibrium

The next step is to determine the equilibrium number of firms in each industry. We have : Sectoral elasticities.

 $\sigma_i^* = \sigma N_i^*$

Free entry.

$$c_j + \frac{\gamma_j h_j^*}{m_j(\theta_j^*)} = \frac{1+r}{r+\delta_j} \pi_j^*$$
(51)

Firms' profits.

$$\pi_{j}^{*} = p_{j}^{*}A_{j}h_{j}^{*} - w_{j}^{*}h_{j}^{*}(1+\tau_{j}) - \gamma_{j}v_{j}^{*}$$

$$= p_{j}^{*}A_{j}h_{j}^{*} - w_{j}^{*}h_{j}^{*}(1+\tau_{j}) - \gamma_{j}s_{j}h_{j}^{*}/m_{j}(\theta_{j}^{*})$$
(52)

7.3 A particular case: identical sectors

It makes sense to determine how the economy would behave in the absence of differences between the formal and the informal sector, that is, if there were only one sector in the economy. This symmetric case can serve as a reference point to be compared to the case studied in our paper, where there are two different sector.

In the symmetric case, we have $p_j^* = p_k^* = 1$, $\theta_j^* = \theta_k^* = \theta^*$ and $L_j^* = L_k^* = L^*$, which makes the model particularly simple to study. From equation (29), labor market tightness θ^* is implicitly defined by:

$$A = \frac{\sigma N - \beta}{\sigma N - 1} \left[(1+\tau)z + \frac{\beta}{1-\beta} \frac{\gamma \theta^*}{1-\delta} + \frac{1}{1-\beta} \frac{r+d+\beta \theta^* m(\theta^*)}{1-\delta} \frac{\gamma}{m(\theta^*)} \right].$$
 (53)

By applying the implicit function theorem to equation (53) we carry out a number of comparative statics which are described below.

Effect of a rise in competition N on wages, tightness and (un)employment. From equation (53), the short-run impact of increasing competition is unambiguously a rise in θ^* . In turn, this implies a rise in employment $L^* = \frac{2\theta^*m(\theta^*)}{2\theta^*m(\theta^*)+d}$ and a decrease in unemployment $u^* = \frac{d}{2\theta^*m(\theta^*)+d}$. However, this is the result of two opposite effects, as the term $\frac{\sigma N-\beta}{\sigma N-1}$ in equation (53) can itself be decomposed in two terms: (i) Nreduces the markup factor $\frac{\sigma N}{\sigma N-1}$ while (ii) it increases the overhiring factor $\frac{\sigma N-\beta}{\sigma N}$. According to (i), more competition leads to lower markup, higher output and lower unemployment. According to (ii), overhiring is positively related to market power. A rise in N thus reduces incentives to overhire, and thus tends to increase wages, which is detrimental to employment. It is straightforward to show that the former effect always dominates the latter so that employment increases when market power decreases.

Effect of a rise in workers' bargaining power β . The short-run impact of raising workers' bargaining power β on tightness is a priori ambiguous. This is the result of two opposite effects: (i) a rise in β translates into higher labor costs (the term in brackets in equation (53)) which reduces tightness θ^* . However, (ii) a rise in β increases firms incentives to overhire, which counteracts (i). It is possible to show that $\partial \theta / \partial \beta \leq 0$ whenever

$$\sigma \frac{<}{>} \frac{(1+\tau)z + \frac{1}{1-\beta}\frac{r+d+2\beta\theta^*m(\theta^*)}{1-\delta}\frac{\gamma}{m(\theta^*)} + \beta\frac{r+d+2\theta^*m(\theta^*)}{(1-\delta)(1-\beta)^2}\frac{\gamma}{m(\theta^*)}}{\frac{r+d+2\theta^*m(\theta^*)}{(1-\delta)(1-\beta)^2}\frac{\gamma}{m(\theta^*)}}$$

For low levels of σ (low competition), a rise in β raises firms' incentives to overhire. As a result, θ^* and L^* should increase. For larger levels of σ , a rise in workers' bargaining power β raises labor costs and this leads to a fall in θ^* and L^* . Effect of a rise in τ , z, γ . The short-run impact of a rise in τ , z and γ is lower tightness and lower employment. From (53), those three parameters increase wage or search costs for firms, which leads to a fall in tightness and employment. On the contrary, the short run impact of a rise in productivity is higher tightness and higher employment.

Effect of the overhiring factor $\frac{\sigma N-\beta}{\sigma N}$. In the absence of bargaining externalities, the overhiring factor $\frac{\sigma N-\beta}{\sigma N}$ in equation (53) would be equal to one, and the resulting equilibrium tightness θ_{noovh} would solve :

$$A = \frac{\sigma N}{\sigma N - 1} \left[(1 + \tau)z + \frac{\beta}{1 - \beta} \frac{\gamma \theta_{noovh}}{1 - \delta} + \frac{1}{1 - \beta} \frac{r + d + \beta \theta_{noovh} m(\theta_{noovh})}{1 - \delta} \frac{\gamma}{m(\theta_{noovh})} \right]$$
(54)

A comparison of (54) and (53) implies that $\theta^* \geq \theta_{noovh}$. This also implies that $w(\theta^*) \geq w(\theta_{noovh})$, and that $L^* \geq L_{noovh}$. That is, tightness, wages and employment are higher in the presence of the overhiring externality.

7.4 Uniqueness of equilibrium

Step 1. Properties of the price functions (43).

$$p_j = \frac{\sigma_j - \beta_j}{\sigma_j - 1} \frac{1}{A_j} \left[(1 + \tau_j)z + \frac{1 + \tau_j}{1 + \tau_k} \frac{\beta_k}{1 - \beta_k} \frac{\gamma_k \theta_k}{1 - \delta_k} + \frac{1}{1 - \beta_j} \frac{r + d_j + \beta_j \theta_j m_j(\theta)}{1 - \delta_j} \frac{\gamma_j}{m_j(\theta_j)} \right]$$
(55)

From the implicit function theorem, we get that p_j is increasing in θ_j and θ_k .

Step 2. Properties of the Product Market Equilibrium condition (PME).

Combining (49) and (43) we get

$$\frac{L_I}{L_F} = \frac{A_F}{A_I} \left[\frac{p_I(\theta_I, \theta_F)}{p_F(\theta_I, \theta_F)} \right]^{-\sigma}$$
(56)

The properties of the PME curve then results from the implicit function theorem. Differentiating (56) we get that the ratio $\frac{L_I}{LF}$ increases with θ_I if the following condition on price elasticities is fulfilled:

$$\theta_I \frac{\partial p_F / \partial \theta_I}{p_F} \ge \theta_I \frac{\partial p_I / \partial \theta_I}{p_I}.$$
(57)

Similarly, the ratio $\frac{L_I}{LF}$ decreases with θ_F if the following condition on price elasticities holds:

$$\theta_F \frac{\partial p_F / \partial \theta_F}{p_F} \le \theta_F \frac{\partial p_I / \partial \theta_F}{p_I} \tag{58}$$

If these two conditions are not fulfilled, then the PME curve is not necessarily monotonic in the (θ_F, θ_I) space. Nevertheless, our simulations indicate that this is the case.

Step 3. Properties of the labor Market Flow Equilibrium condition (LME).

$$\frac{L_I}{L_F} = \frac{d_F}{d_I} \frac{\theta_I m_I(\theta_I)}{\theta_F m_F(\theta_F)}$$
(59)

The RHS of (59) is decreasing in θ_F and increasing in θ_I . Therefore, the (LME) curve is upward sloping in the (θ_F, θ_I) space.

Step 4. Properties of the IAL curve.

Using LME and PME, we get the following IAL relationship:

$$\frac{d_F}{d_I}\frac{\theta_I m_I(\theta_I)}{\theta_F m_F(\theta_F)} = \frac{A_F}{A_I} \left[\frac{p_I(\theta_I, \theta_F)}{p_F(\theta_I, \theta_F)}\right]^{-\sigma}$$
(60)

which implicitly defines θ_I as a function of θ_F . From step 2, we know that the LHS of equation (60) is not necessarily monotonic. Here, again, our simulations indicate that this is the case.

Step 5. Properties of the PC curve.

Using (29), the definition of the aggregate price index, $P^* = \alpha^{1/(1-\sigma)} \left[p_I(\theta_I, \theta_F)^{1-\sigma} + p_F(\theta_I, \theta_F)^{1-\sigma} \right]^{1/(1-\sigma)}$, and the normalization $P^* = 1$, the PC relationship can be written :

$$1 - \alpha p_I(\theta_I, \theta_F)^{1-\sigma} = \alpha p_F(\theta_I, \theta_F)^{1-\sigma}.$$
(61)

Given the properties of prices studied in step 1, this equation implicitly defines a decreasing relationship between θ_I and θ_F .

Step 6. Properties of the equilibrium.

An equilibrium is the pair (θ_I^*, θ_F^*) at the intersection of the IAL and PC curves studied in steps (4) and (5). The figure below illustrates the benchmark where an upward sloped IAL curve and an downward sloped PC establish the equilibrium.

Figure 13 about here

Comparative statics properties of the equilibrium result from shifts of these curve, and they are studied numerically.

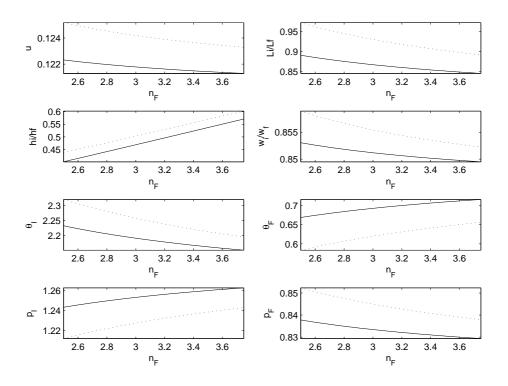


Figure 6: The short-run impact of varying competition

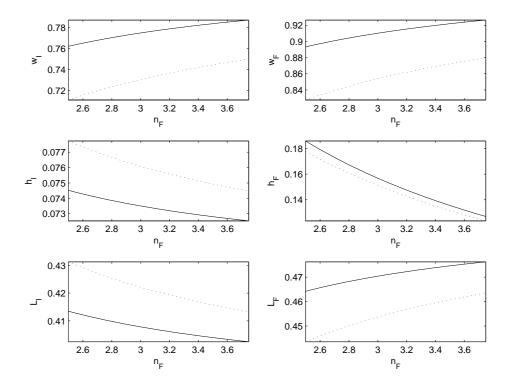


Figure 7: The short-run impact of varying competition (cont'd)

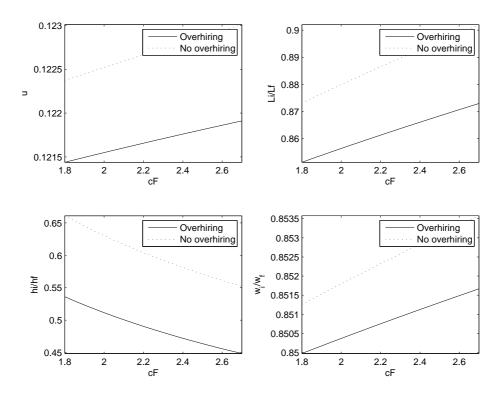


Figure 8: The long-run impact of varying barriers to entry in the formal sector

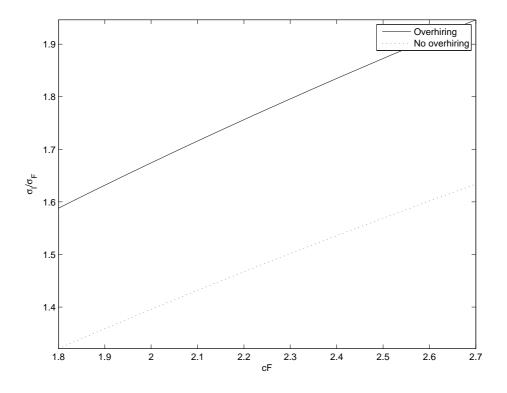


Figure 9: The long-run impact of varying barriers to entry in the formal sector (cont'd)

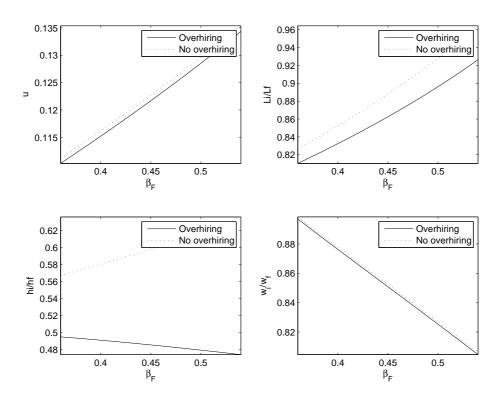


Figure 10: The long-run impact of varying bargaining power in the formal sector

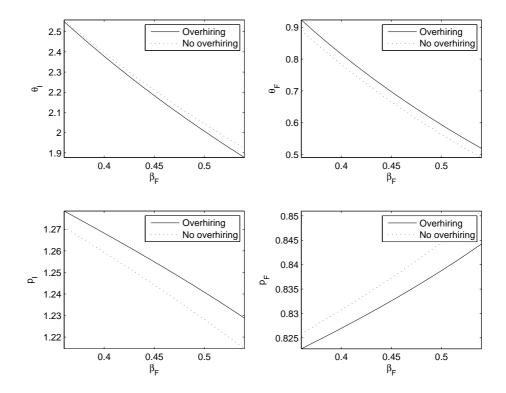


Figure 11: The long-run impact of varying bargaining power in the formal sector (cont'd)

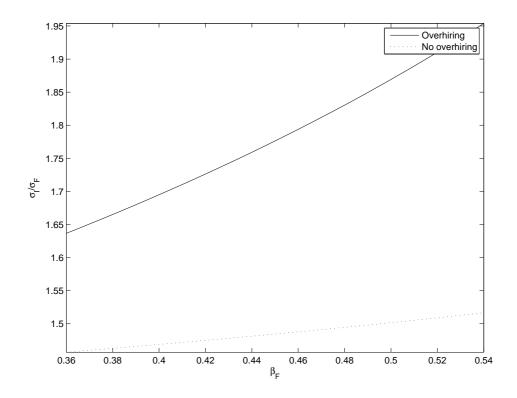


Figure 12: The long-run impact of varying bargaining power in the formal sector (cont'd)

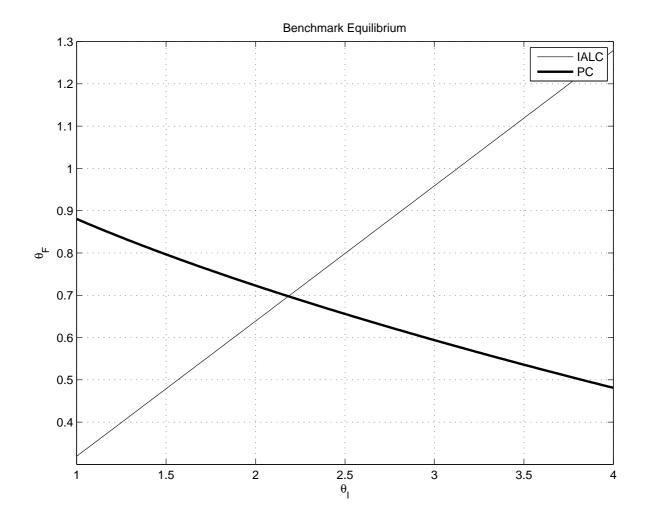


Figure 13: Equilibrium in the benchmark case